

climb stretch

imagine grow

tag reach

chase dream

pretend slide





TABLE OF CONTENTS

Index	2
About Us	4
Quality/Craftsmanship	6
Lumber	8
Testimonial	9
Kids Health	10
FAQ's	12
Warranty	13
Space Shuttle Series	14
Pirate Ship Series	28
Teddy Bear Series	46
Build Your Own Adventure	60
Surfacing Options	70

Catalog Designed by Creative Solutions Group, LLC

SPACE SHUTTLE

-LARGE SERIES-

PIRATE SHIP

-MEDIUM SERIES-

TEDDY BEAR

-SMALL SERIES-







ABOUT US SWINGS

It all started 25 years ago in a 1600-square-foot workshop in Lancaster, PA. King Swings, a family owned and operated company, began designing, manufacturing, and installing swing sets. Today our production facility was swelled to 34,000 square feet. Made by some of the finest Amish craftsmen in the country, our swing sets will provide long hours of fun for your children and grandchildren.

We make sure our swing sets are safe. Built to support adult weight, the deck surfaces can bear up to 250 pounds and most rides up to 200 pounds (except plastic gliders). So parents, you can play along with your kids! All lumber is sanded to be splinter-free, with rounded corners and edges.

Swing sets are unmatched for aiding in children's physical, mental, social and emotional development. Exercising in fresh air stimulates muscle growth, increases coordination, and develops the mind.

> Thank you for choosing **King Swing** products. We're confident you will not be disappointed.

Bernel S. King -Owner-

* We offer moving services on all swingsets. Contact your local dealer for info.

QUALITY'S IN THE DETAILS!







30 Year Weather Resistant Shingles



Stainless Steel Swing Hangers & Bolts



Heavy Duty A-Frames Durable Heat Resitant Plastic





Easy Access Points & Safety Hand Rails

WHAT GOES INTO OUR SWILL CESTS

It all starts with a tree. Trees grown in managed forests are a renewable resource that take less energy to produce than other building materials.

Wood is a wonderful building material for a variety of reasons. It can be cut, shaped and sanded easily. Finally, wood is just plain beautiful!



"We really appreciated the ability to custom design this swingset for our needs. We only had a small area available for it, and were able to put more action into that area than any other brand could. We would certainly deal with Kingswings again in the future."

The Strasburg Railroad - Strasburg, PA

DID YOU KNOW?

do not get enough exercise which increases their risk of becoming obese!

WHY BUY A SWINGSET

SO GET OUT

- Time outside lowers children's risk of hyperactivity and depression.
- Outside play stimulates kids' imaginations, expanding their creative thinking.
- Children who create and play together face-to-face get along better with others.
- Children who spend time outside are calmer.
- Fresh air and exercise help stave off infections, colds, and the flu.

FREQUENTLY ASKED

Q: Is pressure treated lumber safe for my children?

A: Yes, pressure treated lumber is backed by a limited lifetime warranty in residentual applications, and is safe for your children.

Q: We may have to move within the near future, is now the time to buy a swingset?

A: It's simple! We offer full moving services on all our swingsets.

Q: Will the slides get hot in the summer time?

A: No, the plastic material will deflect the sun rays heat from the slides.

Q: Can this lumber be painted or stained?

A: Yes, as long as the wood is completely dry, you can stain or paint your playset.

Q: Can a grown adult use the swings and gliders?

A: Sure, go out and enjoy some fun with your children! Our playdecks have a tip-proof design and will easily support an adult.

2 YEAR WARRANTY

King Swings warrants its swingsets used in residential applications. To receive warranty benefits, the enclosed warranty application must be filled out and mailed to King Swings within 90 days of purchase. Warranties are for original purchaser at the original installation address. Any alterations, relocation, or improper installation of your playset will void the warranty.

King Swings warrants that workmanship of your playset will be without fault for up to 2 years. We extend a limited lifetime warranty on all pressure treated lumber against decay & insect damage. In addition all canopies, sliding boards, metal components, swings and accessories are warranted for 2 years from purchase.

King Swings products are not warranted as being suitable for a particular purpose. The suitability of the product is for the purchaser to determine. This warranty does not cover normal wear and tear, failure to properly maintain the playset, or damage resulting from misuse or abuse of the product. All damage done by acts of nature such as lightning, storms, hurricanes, tornadoes, earthquakes or any extreme weather conditions are not covered.

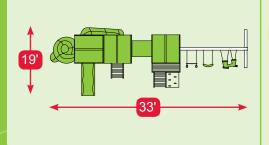
King Swings reserves the right to request photographs and/or physical evidence of the product claimed to be defective, and to recover product prior to any warranty work being authorized. All shipments of products returned for inspection will be paid by consumer. If the defect is covered by manufacturers warranty, the manufacturer will remedy the warranty claim within a reasonable time frame.

The remedy will consist of repair or replacement of the defective piece unless it is not practical. If this would be the outcome manufacturer will reimburse the original purchaser for the value of the defective piece.

Adult supervision is recommended while children are enjoying their playset. All children must maintain a safe distance from moving play equipment. For safety and comfort reasons, the manufacturer reserves the right to make design & structural changes without notice.

KIN9 M 9 S





THE ROCKET

Border Needed: 120' Rubber Mulch Needed: 4 Ton Wood Mulch Needed: 12 cu. yrds. **Weed Guard Needed:** 975 squ. ft. Total Space Needed: 25' x 39'



This Model Includes:

Tower Connectors 3' Tunnel Tube

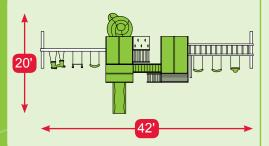
Climbers 4' Ladder, 4' Rock Climbing Wall/Ladder Combo

Swing Bar 3 Position 7' High Beam

Fun Add On's Ship Wheel, Telescope, Tic-Tac-Toe, Ball Pit w/ 1500 Playballs







Border Needed: Rubber Mulch Needed: 5 Ton Wood Mulch Needed: 15 cu. yrds. Weed Guard Needed: 1250 squ. ft.

Total Space Needed: 26' x 48'



This Model Includes:

Tower Connectors Wobbly Bridge

Climbers 7' Rock Climbing Wall/Ladder Combo, Staircase

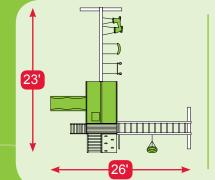
Roof Type Asphalt and Fabric	Roof T	vpe As	phalt and	Fabric
------------------------------	--------	--------	-----------	--------

Swing Bar 3 Position 10' High Beam, 3 Position Monkey Bar

Fun Add On's Fire Pole, Picnic Table, 2 Telescopes, 2 Ship Wheels, 1 Bubble Panel, 1 Tic-Tac-Toe







THE SPACE STATION

Border Needed: 112'
Rubber Mulch Needed: 3 Ton

Wood Mulch Needed: 9 cu. yrds.
Weed Guard Needed: 925 squ. ft.

Total Space Needed: 29' x 32'



This Model Includes:

Towers 6' x 6' Playhouse w/ 2' De

Tower Connectors N/A

Slides 8' Wave

Climbers 4' Climbing Wall/Cargo Net Combo Staricase

indbox 6' x 6' (27 Bags of Sand Neede

Roof Type Aspha

Swing Bar 3 Position Monkey Bar, 3 Position 10' High Beam

lides Belt Swing, Trapeze, Plastic Glider,

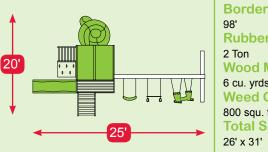
Tire Swing

Fun Add On's Ship Wheel, Telesco





THE LAUNCHING PAD



Border Needed: Rubber Mulch Needed: Wood Mulch Needed: 6 cu. yrds.
Weed Guard Needed: 800 squ. ft.
Total Space Needed:

This Model Includes:

Towers 6' x 8' Double Deck Playhouse Tower

Climbers Staircase, 7' Rock Climbing Wall Ladder Combo

Roof Type Fabric



Play Deck Roofing Choices SPACE SHUTTLE -SERIES-Did You Know?

Kids do better on tests when they play first because of increased brain oxygen.

Border Needed: Rubber Mulch Needed: 3 Ton Wood Mulch Needed: 9 cu. yrds. Weed Guard Needed: 945 squ. ft. Total Space Needed: 21' x 45'



This Model Includes:

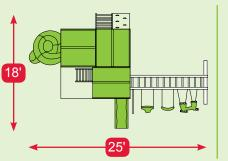
Climbers 4' Rock Climbing Wall/Cargo Net Combo, 4' Ladder, 12' Ramp

Swing Bar 3 Position 10' High Beam

Fun Add On's 2 Telescope, 2 Ship Wheel, 1 Tic-Tac-Toe



THE SHOOTING STAR



Border Needed: Rubber Mulch Needed:

Wood Mulch Needed:

6 cu. yrds. Weed Guard Needed:

770 squ. ft. **Total Space Needed:**

24' x 32'

This Model Includes:

Tower Connectors N/A

Climbers 3' Ladder, 4' Ladder, 5' Rock Climbing Wall/ Ladder Combo

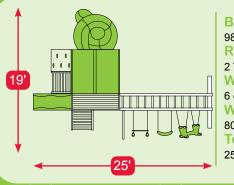
Swing Bar 3 Position Monkey Bar

Rides Belt Swing, Infant Bucket, Plastic Glider





THE ECLIPSE



Border Needed: Rubber Mulch Needed: Wood Mulch Needed: 6 cu. yrds. **Weed Guard Needed:** 800 squ. ft.

Total Space Needed: 25' x 31'

This Model Includes:

Climbers 7' Rock Climbing Wall/Ladder Combo, Staircase

Roof Type Clapboard

Rides Belt Swing, Trapeze, Plastic Glider



THE PIRATE'S PALACE

Border Needed:

Rubber Mulch Needed:

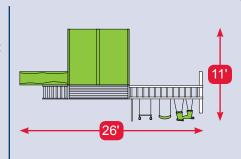
Wood Mulch Needed:

6 cu. yrds.

Weed Guard Needed:

545 squ. ft.

Total Space Needed: 17' x 32'



This Model Includes:

Towers 6' x 6' Playhouse with 2' Front Deck

Tower Connectors N/A

Slides 8' Wave Slide

Climbers Staircase

Sandbox 6' x 6' (27 Bags of Sand Needed)

Roof Type Asphalt

Swing Bar 3 Position Monkey Bar

Rides Trapeze, Belt Swing, Plastic Glider

Fun Add On's 4' Picnic Table, Bubble Panel, Tic-Tac-Toe, Ship Wheel, Telescope, Fire Pole

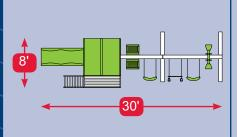


S-I - Stained





THE ISLAND HIDEOUT



Border Needed: Rubber Mulch Needed:

Wood Mulch Needed:

6 cu. yrds. **Weed Guard Needed:**

510 squ. ft.

Total Space Needed: 14' x 36'

This Model Includes:

Towers 6' x 6' Playhouse with 2' Front Deck

Tower Connectors N/A

Slides 8' Wave Slide

Climbers Staircase

Sandbox 6' x 6' (27 Bags of Sand Needed)

Roof Type Asphalt

Swing Bar 5 Position 7' High Swing Beam

Rides Basket Glider, Tettor Totter, Belt Swing, Trapeze Bar, Infant Bucket Swing

Fun Add On's Ship Wheel



S-A - Stained

THE SEA KING

Border Needed:

Rubber Mulch Needed:

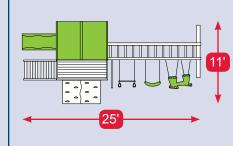
Wood Mulch Needed:

6 cu. yrds.

Weed Guard Needed:

545 squ. ft.

Total Space Needed: 17' x 31'



This Model Includes:

Towers 6' x 6' Play Deck

Tower Connectors N/A

Slides 8' Wave Slide

Climbers Full Width Rock Climbing Wall, Staircase

Sandbox 6' x 6' (27 Bags of Sand Needed)

Roof Type Fabric

Swing Bar 3 Position Monkey Bar

Rides Belt Swing, Trapeze, Plastic Glider

Fun Add On's Telescope, Ship Wheel

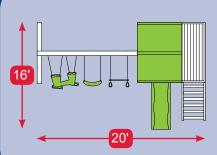


W-Y - Unfinished





THE SAILOR'S RETREAT



Border Needed:
96'
Rubber Mulch Needed:
2 Ton
Wood Mulch Needed:
7 cu. yrds.
Weed Guard Needed:
575 squ. ft.
Total Space Needed:
22' x 26'

This Model Includes:

Towers 6' x 6' Playhouse with 2' Front Deck

Tower Connectors N/A

Slides 8' Wave Slide

Climbers Staircase

Sandbox 6' x 6' (27 Bags of Sand Needed)

Roof Type Asphalt

Swing Bar 3 Position 10' High Beam

Rides Belt Swing, Plastic Glider, Trapeze

Fun Add On's Ship Wheel, Telescope



S-C - Stained

THE STORM RIDER

Border Needed:

Rubber Mulch Needed:

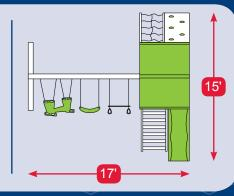
Wood Mulch Needed:

6 yrds.

Weed Guard Needed: 485 squ. ft.

Total Space Needed:

21' x 23'



This Model Includes:

Towers Mountain Climber

Tower Connectors N/A

Slides 8' Wave Slide

Climbers Rock Climbing Wall with Cargo Net Combo

Sandbox N/A

Roof Type Clapboard

Swing Bar 3 Position 10' High Beam

Rides Trapeze, Plastic Glider, Belt Swing, Tire Swing

Fun Add On's Tic-Tac-Toe, Telescope, Ship Wheel



W-V - Unfinished





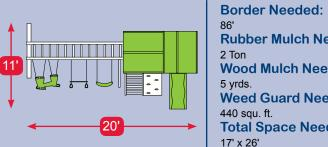


PIRATE SHIP





THE SAFE HARBOR



Rubber Mulch Needed:

Wood Mulch Needed:

Weed Guard Needed: 440 squ. ft.

Total Space Needed:

This Model Includes:

Towers 4' x 8' Split Level Playdeck

Tower Connectors N/A

Slides 8' Wave Slide

Climbers 5' Rock Climbing Wall/Ladder Combo

Sandbox 4' x 4' (12 Bags of Sand Needed)

Roof Type Plastic

Swing Bar 3 Position Monkey Bar

Rides Trapeze, Belt Swing, Plastic Glider

Fun Add On's Fire Pole, Ship Wheel, Telescope, Tic-Tac-Toe, Picnic Table



THE CAPTAIN'S CASTLE

Border Needed:

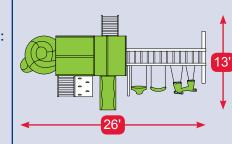
Rubber Mulch Needed:

Wood Mulch Needed:

6 yrds.
Weed Guard Needed:

605 squ. ft.

Total Space Needed: 19' x 32'



This Model Includes:

Towers 4' x 8' Double Deck

Tower Connectors N/A

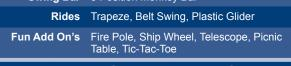
Slides 8' Wave Slide, 7' Turbo Tube Slide

Climbers 4' Ladder, 7' Rock Climbing Wall/Ladder Combo

Sandbox 4' x 4' (12 Bags of Sand Needed)

Roof Type Plastic

Swing Bar 3 Position Monkey Bar



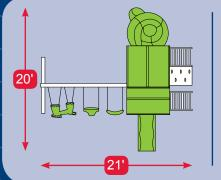


W-Z - Unfinished





THE WAVE DANCER



Border Needed:

Rubber Mulch Needed:

Wood Mulch Needed:

Weed Guard Needed:

702 squ. ft.

Total Space Needed: 26' x 27'

This Model Includes:

Towers 4' x 8' Double Deck

Tower Connectors N/A

Slides 8' Wave Slide, 7' Turbo Tube Slide

Climbers 4' Ladder 7' Rock Climbing Wall/Ladder Combo

Sandbox 4' x 4' (12 Bags of Sand Needed)

Roof Type Clapboard

Swing Bar 3 Position 10' High Beam

Rides Belt Swing, Infant Bucket Swing, Plastic Glider

Fun Add On's Telescope, Ship Wheel, Tic-Tac-Toe, Picnic Table



THE STARBOARD ESCAPE

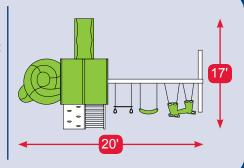
Border Needed: 86' Rubber Mulch Needed:

2 Ton
Wood Mulch Needed:

6 yrds.
Weed Guard Needed:

595 squ. ft.

Total Space Needed: 23' x 26'



This Model Includes:

Towers Deluxe 4' x 6' Playdeck with 5' Deck Height

Tower Connectors N/A

Slides 10' Wave Slide, 5' Turbo Tube Slide

Climbers 5' Rock Climbing Wall/Ladder Combo

Sandbox 4' x 4' (12 Bags of Sand Needed)

Roof Type Plastic

Swing Bar 3 Position 10' High Beam

Rides Plastic Glider, Belt Swing, Trapeze

Fun Add On's Tic-Tac-Toe, Telescope, Ship Wheel

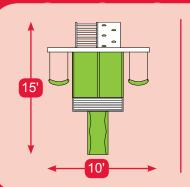


W-Q-10 - Unfinished





THE CARE BEAR CASTLE



Border Needed:
64'
Rubber Mulch Needed:
1 Ton
Wood Mulch Needed:
3 cu. yrds.
Weed Guard Needed:
240 sq. ft.
Total Space Needed:
12' x 20'

This Model Includes:

Towers 4' x 6' Playdeck

Tower Connectors N/A

Slides 8' Wave Slide

Climbers 4' Rock Climbing Wall/Ladder Combo

Sandbox 4' x 4' (12 Bags of Sand Needed)

Roof Type Fabric

Swing Bar 2 Position 7' High Beam

Rides 2 Belt Swing

Fun Add On's Telescope, Ship Wheel



CUBBYS FORT

Border Needed:

80' Rubber Mulch Needed:

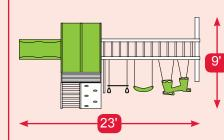
1 Ton
Wood Mulch Needed:

4 yrds.

Weed Guard Needed:

335 squ. ft.

Total Space Needed: 12' x 28'



This Model Includes:

Towers 4' x 6' Playdeck

Tower Connectors N/A

Slides 8' Wave Slide

Climbers 4' Rock Climbing Wall/Ladder Combo

Sandbox 4' x 4' (12 Bags of Sand Needed)

Roof Type Clapboard

Swing Bar 3 Position Monkey Bar

Rides Belt Swing, Trapeze, Plastic Glider

Fun Add On's Telescope, Ship Wheel, Tic-Tac-Toe



W-R - Unfinished





THE WISH BEARS DREAM



This Model Includes:

Towers N/A

Tower Connectors N/A

Slides 8' Wave Slide

Climbers N/A

Sandbox N/A

Roof Type N/A

Swing Bar 5 Position 7' High Beam

Rides 2 Belts, Trapeze, Basket Glider, Teetor Totter

Fun Add On's N/A



THE HONEYBEAR HANGOUT

Border Needed:

Rubber Mulch Needed:

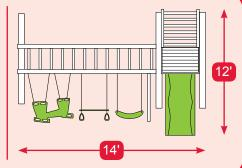
Wood Mulch Needed:

3 cu. yrds.

Weed Guard Needed: 288 squ. ft.

Total Space Needed:

16' x 18'



This Model Includes: •

Towers N/A

Tower Connectors N/A

Slides 8' Wave Slide

Climbers N/A

Sandbox N/A

Roof Type N/A

Swing Bar 3 Position Monkey Bar

Rides Belt Swing, Trapeze, Plastic Glider

Fun Add On's Fire Pole



W-MB - Unfinished





SMOKY BEARS SURPRIZE



This Model Includes:

Towers 2' x 4' Economy Tower

Tower Connectors N/A

Slides 10' Wave Slide, 5' Turbo Tube Slide

Climbers 5' Rock Climbing Wall/Cargo Net Combo

Sandbox 2' x 4' (6 Bags of Sand Needed)

Roof Type N/A

Swing Bar 3 Position 10' High Beam

Rides Belt Swing, Trapeze, Plastic Glider

Fun Add On's N/A



W-H10 - Unfinishe



THE FUZZY BEAR RIDE



Rubber Mulch Needed:

Wood Mulch Needed:

3 yrds.
Weed Guard Needed:

Total Space Needed:

This Model Includes:

Towers N/A

Tower Connectors N/A

Slides 8' Wave Slide

Climbers N/A

Sandbox N/A

Roof Type N/A

Swing Bar 3 Position 7' High Beam

Rides 2 Belt Swings, Trapeze

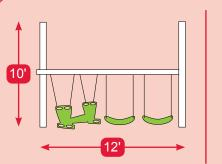
Fun Add On's N/A



W-H - Unfinish



ECONOMY SWINGSET



Border Needed:

Rubber Mulch Needed:

Wood Mulch Needed:

2 yrds.

Weed Guard Needed:

Total Space Needed:

12' x 14'

This Model Includes:

Towers N/A

Tower Connectors N/A

Slides N/A

Climbers N/A

Sandbox N/A

Roof Type N/A

Swing Bar 3 Position 10' High Beam

Rides 2 Belts, PLastic Glider

Fun Add On's N/A



W-F10 - Unfinish

CHOOSE YOUR

Our stained sets are built of pressure treated yellow pine lumber, covered with a high quality, penatrating oil based stain. This attractive stain will keep your playset beautiful for years to come.



Our wooden swingsets are built with pressure treated, yellow pine lumber. It is treated to withstand harsh weather elements, along with being attractive, clean, and oderless. Our lumber is environmentaly safe, and more importantly safe for your children. It is backed by a limited lifetime warranty against decay and insect damage.



Our painted sets are built of pressure treated yellow pine lumber, covered with a high quality water based paint. We have 13 different paint colors to choose from. Only playhouses and playdecks are available with paint. No components that touch the ground will be painted. (Example: A-frames, monkey bars, and sand boxes are cedar stained)











Clay





Black Hunter

Light Gray White Pink Red









4x8 Double Deck

6x6 Playhouse

6x8 Double Deck **Playhouse Tower**

8x8 Triple Deck Tower







Deluxe 4x6 Playdeck w/ 5 ft. Deck Height



6x8 Double Deck







6x8 Playdeck

4x6 Playdeck

Mountain Climber

3 - CONNERWITH A CONNECTION



Wobbly Bridge



Tunnel

CHOOSE YOUR BEAM



3 Position High Beam (Approx. 10 ft. High)



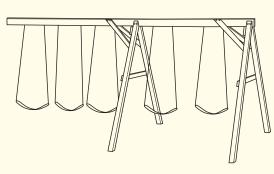
3 Positon Standard Beam (Approx. 7 ft. High)



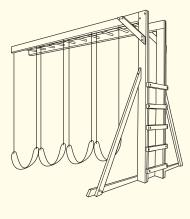
3 Position Monkey Bar (Approx. 7 ft. High)



2 Position High Beam (Approx. 7 ft. High)



5 Positon Standard Beam (Approx. 7 ft. High)



4 Position Monkey Bar (Approx. 7 ft. High)

CHOOSE YOUR



8 ft. Wave Slide (4 ft. Deck Height)



10 ft. Wave Slide (5 ft. Deck Height)



10 ft. Avalanche Slide (5 ft. Deck Height)



14 ft. Avalanche Slide (7 ft. Deck Height)



7 ft. Turbo Tube Slide (7 ft. Deck Height)



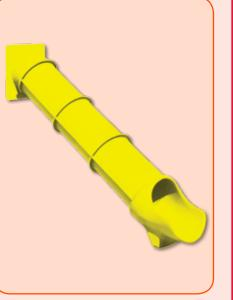
5 ft. Turbo Tube Slide (5 ft. Deck Height) *Blue & Green Only



7 ft. Tunnel Express Slide (4 ft. Deck Height)



10 ft. Tunnel Express Slide (5 ft. Deck Height)




14 ft. Tunnel Express Slide (7 ft. Deck Height)



7 ft. Sidewinder Slide (4 ft. Deck Height)



10 ft. Sidewinder Slide (5 ft. Deck Height)



14 ft. Sidewinder Slide (7 ft. Deck Height)



Slides are available in Blue, Green or Yellow



18 ft. Ball Pit Blast

are made from a heat resistant plastic. This feature gives parents the peace of mind that their children can enjoy our products even on the hottest days of summer!



6 CLTMBER



4 or 5 ft. Climbing Wall/Ladder Combo



4, 5, or 7 ft. Full Width Climbing Wall



4, 5, or 7 ft. Climbing Wall/Cargo Net Combo



4 or 5 ft. Laddder



7 ft. Climbing Wall/Ladder Combo



Staircase

7 CHOOSE YOUR 7 CHOOSE YOUR





Asphalt (only available on playhouse)







Clap Board (only available in ceder stain)

8 CHOOSE YOUR



Belt Swing



Trapeze/Rings



Infant Swing



Deluxe Baby Swing



Buoy Ball



Buoy Ball/Trapeze Combo



Tire Swing



Donut Swing



Plastic Glider



Teeter-Totter*

* Available in Standard Height Only



Basket Glider*



All Rides Available with Hotdog Chains

CHOOSE YOUR



Firemans Pole




Steering Wheel



Ships Wheel




Telescope



Tic-Tac-Toe



Periscope



Bubble Panel



4 or 6 ft. Picnic Table



2x4, 4x4, 4x8, 6x6 Sandbox Covers



Personalized Engraved Wooden Name Plaques Available for ALL MODELS



Mulch, Edging & **Weed Guard** ROUNDED Plastic Edging WOOD MULCH & Wood Edging

1. Rubber Mulch:

- Exceptional shock absorbancy
- Reduced risk of playground injuries
- Minimal Maintenance
- Dries quickly after rain
- Will not decompose
- Will not fade
- Non-Staining
- Non-toxic
- Does not freeze
- 99.9% Steel Free





Rubber Mulch Colors



2. Wood Mulch & Borders:

For a traditional play area, we also offer wood mulch accented with wood edging for a clean and classy look.

3. Plastic & Wood Borders:

Keep your play area neat and tidy with our plastic & wood interlocking borders, which come in 4' sections.

4. Weed Guard:

Keep the weeds where they belong, outside of your play area, with our landscaping screen. Our screen comes in wide rolls and can be cut to the desired length for your playset.



Enjoy!



Your Dealer: